


LEGO PHOTO FRAME CRAFT

Display pictures of your pets, friends or family. Lego makes a great photo frame. Use our templates or build your own out of Lego.



For the whole family.

wyndhamcity

Kids Club Online

INSTRUCTIONS


Print out this page or draw your own Lego frame image.

Cut around the image.

Glue or sticky tape the image onto cardboard to make it more solid.

Find a photo and stick it in the empty space in the Lego frame.

Put the frame and photo on display .




Print out this page or draw your own Lego frame image.

Cut around the image.

Glue or sticky tape the image onto cardboard to make it more solid.

Find a photo and stick it in the empty space in the Lego frame.

Put the frame and photo on display .



wyndham City Kids Club Online

INSTRUCTIONS

Print out this page or draw your own Lego frame image.

Cut around the image.

Glue or sticky tape the image onto cardboard to make it more solid.

Find a photo and stick it in the empty space in the Lego frame.

Put the frame and photo on display .

